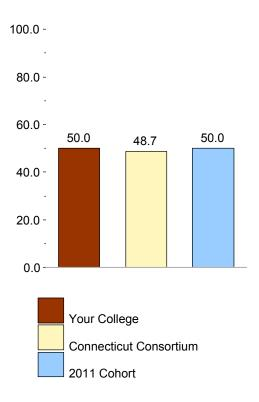
# 2011 Benchmark Summary Report - Housatonic Community College

|              |                                   | Your College |       | Connecticut<br>Consortium |       | Cohort     |
|--------------|-----------------------------------|--------------|-------|---------------------------|-------|------------|
|              | Benchmark                         | Score        | Score | Difference                | Score | Difference |
| All Students | Active and Collaborative Learning | 50.0         | 48.7  | 1.3                       | 50.0  | 0.0        |
| All Students | Student Effort                    | 53.2         | 51.3  | 1.9                       | 50.0  | 3.2        |
| All Students | Academic Challenge                | 53.3         | 51.4  | 1.9                       | 50.0  | 3.3        |
| All Students | Student-Faculty Interaction       | 51.9         | 50.9  | 1.0                       | 50.0  | 1.9        |
| All Students | Support for Learners              | 55.4         | 51.1  | 4.2                       | 50.0  | 5.4        |

Community College Survey of Student Engagement 2011 Active and Collaborative Learning (ACTCOLL) Bar Chart - Housatonic Community College [Weighted]



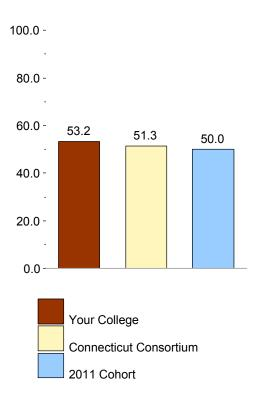
### 2011 Active and Collaborative Learning (ACTCOLL) Means Report - Housatonic Community College

|  |                  | Your College              | Connecticut<br>Consortium |  | 2011 Cohort |                |  |  |
|--|------------------|---------------------------|---------------------------|--|-------------|----------------|--|--|
| Item   | Variable         | Mean                      | an Mean                   |  | Mean        | Effect<br>Size |  |  |
| 4. In your experiences at this college during the current school year, about how often have you done each of the following?          |                  |                           |                           |  |             |                |  |  |
| 1 = Never,   | 2 = Sometimes, 3 | s = Often, 4 = Very often |                           |  |             |                |  |  |
| a . Asked questions in class or contributed to class discussions (ACTCOL)  | CLQUEST          | 2.96                      | 2.95                      |  | 2.92        |                |  |  |
| b . Made a class presentation (ACTCOL)   | CLPRESEN         | 2.10                      | 2.11                      |  | 2.08        |                |  |  |
| f . Worked with other students on projects during class (ACTCOL)   | CLASSGRP         | 2.42                      | 2.44                      |  | 2.50        |                |  |  |
| g . Worked with classmates outside of class to prepare class assignments (ACTCOL)  | OCCGRP           | 1.94                      | 1.79                      |  | 1.90        |                |  |  |
| h . Tutored or taught other students (paid or voluntary) (ACTCOL)  | TUTOR            | 1.36                      | 1.33                      |  | 1.38        |                |  |  |
| i . Participated in a community-based project as a part of a regular course (ACTCOL)   | COMMPROJ         | 1.33                      | 1.28                      |  | 1.32        |                |  |  |
| r . Discussed ideas from your readings or classes with others outside of class (students, family members, co-workers, etc.) (ACTCOL) | OOCIDEAS         | 2.57                      | 2.55                      |  | 2.57        |                |  |  |

# 2011 Active and Collaborative Learning (ACTCOLL) Frequency Distributions - Housatonic Community College

| Item   |            | Your C | ollege  |       | ecticut<br>ortium | 2011 (  | Cohort  |
|--|------------|--------|---------|-------|-------------------|---------|---------|
|  |            | Count  | Percent | Count | Percent           | Count   | Percent |
| 4a . Asked questions in class or contributed to class  | Never      | 8      | 1.4     | 134   | 2.2               | 11,408  | 2.6     |
| discussions (ACTCOL)   | Sometimes  | 191    | 32.4    | 1,951 | 31.7              | 142,759 | 32.3    |
|  | Often      | 206    | 34.9    | 2,139 | 34.7              | 156,396 | 35.3    |
|  | Very often | 185    | 31.3    | 1,934 | 31.4              | 132,017 | 29.8    |
|  | Total      | 590    | 100.0   | 6,157 | 100.0             | 442,580 | 100.0   |
| 4b . Made a class presentation (ACTCOL)  | Never      | 157    | 26.7    | 1,767 | 28.8              | 129,521 | 29.4    |
|  | Sometimes  | 267    | 45.4    | 2,474 | 40.3              | 182,063 | 41.3    |
|  | Often      | 112    | 19.1    | 1,357 | 22.1              | 92,541  | 21.0    |
|  | Very often | 52     | 8.8     | 536   | 8.7               | 36,624  | 8.3     |
|  | Total      | 587    | 100.0   | 6,134 | 100.0             | 440,749 | 100.0   |
| 4f . Worked with other students on projects during<br>class (ACTCOL)                                       | Never      | 92     | 16.0    | 803   | 13.2              | 54,997  | 12.6    |
| Class (ACTOOL)   | Sometimes  | 233    | 40.5    | 2,580 | 42.4              | 174,112 | 39.8    |
|  | Often      | 171    | 29.6    | 1,908 | 31.3              | 145,501 | 33.2    |
|  | Very often | 80     | 14.0    | 800   | 13.1              | 63,272  | 14.4    |
|  | Total      | 576    | 100.0   | 6,092 | 100.0             | 437,882 | 100.0   |
| 4g. Worked with classmates outside of class to<br>prepare class assignments (ACTCOL)                       | Never      | 242    | 41.3    | 2,763 | 45.2              | 172,299 | 39.2    |
| prepare class assignments (ACTCOL)   | Sometimes  | 192    | 32.8    | 2,215 | 36.2              | 166,195 | 37.8    |
|  | Often      | 97     | 16.5    | 802   | 13.1              | 71,531  | 16.3    |
|  | Very often | 54     | 9.3     | 330   | 5.4               | 29,212  | 6.7     |
|  | Total      | 585    | 100.0   | 6,111 | 100.0             | 439,237 | 100.0   |
| 4h . Tutored or taught other students (paid or<br>voluntary) (ACTCOL)                                      | Never      | 434    | 73.8    | 4,673 | 76.4              | 319,293 | 72.5    |
|  | Sometimes  | 109    | 18.5    | 1,012 | 16.5              | 86,111  | 19.6    |
|  | Often      | 30     | 5.1     | 283   | 4.6               | 23,137  | 5.3     |
|  | Very often | 15     | 2.6     | 152   | 2.5               | 11,640  | 2.6     |
|  | Total      | 587    | 100.0   | 6,120 | 100.0             | 440,182 | 100.0   |
| 4i . Participated in a community-based project as a<br>part of a regular course (ACTCOL)                   | Never      | 462    | 78.8    | 4,849 | 79.7              | 338,525 | 77.3    |
| part of a regular course (ACTCOL)  | Sometimes  | 74     | 12.6    | 890   | 14.6              | 69,912  | 16.0    |
|  | Often      | 30     | 5.2     | 241   | 4.0               | 20,691  | 4.7     |
|  | Very often | 20     | 3.4     | 108   | 1.8               | 9,001   | 2.1     |
|  | Total      | 586    | 100.0   | 6,088 | 100.0             | 438,130 | 100.0   |
| 4r . Discussed ideas from your readings or classes with others outside of class (students, family members, | Never      | 84     | 14.3    | 786   | 12.8              | 54,496  | 12.4    |
| co-workers, etc.) (ACTCOL)   | Sometimes  | 203    | 34.5    | 2,334 | 38.1              | 164,880 | 37.5    |
|  | Often      | 186    | 31.5    | 1,824 | 29.8              | 134,994 | 30.7    |
|  | Very often | 116    | 19.7    | 1,180 | 19.3              | 85,539  | 19.4    |
|  | Total      | 589    | 100.0   | 6,124 | 100.0             | 439,909 | 100.0   |

#### Community College Survey of Student Engagement 2011 Student Effort (STUEFF) Bar Chart - Housatonic Community College [Weighted]



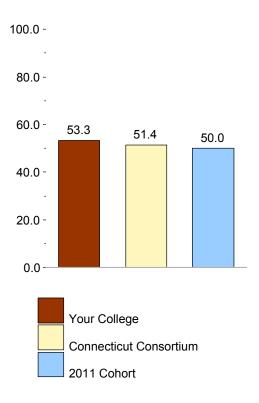
# 2011 Student Effort (STUEFF) Means Report - Housatonic Community College

|   |  | Your College              | Connecticut<br>Consortium |                 | 2011 C | ohort          |  |  |  |
|---|--|---------------------------|---------------------------|-----------------|--------|----------------|--|--|--|
| Item  | Variable                                   | Mean                      | Mean                      | Effect<br>Size  | Mean   | Effect<br>Size |  |  |  |
| 4. In your experiences at this college during the current school year, about how often have you done each of the following?           |  |                           |                           |                 |        |                |  |  |  |
| 1 = Never, 2 = Sometimes, 3 = Often, 4 = Very often   |  |                           |                           |                 |        |                |  |  |  |
| c . Prepared two or more drafts of a paper or assignment before turning it in (STUEFF)  | REWROPAP                                   | 2.72                      | 2.55                      |                 | 2.50   | 0.21*          |  |  |  |
| d . Worked on a paper or project that required integrating ideas or information from various sources (STUEFF)                         | INTEGRAT                                   | 2.86                      | 2.85                      |                 | 2.77   |                |  |  |  |
| e . Came to class without completing readings or<br>assignments (STUEFF)  | CLUNPREP                                   | 1.83                      | 1.80                      |                 | 1.82   |                |  |  |  |
| 6. During the current school yea  | r, about how muc                           | h reading and writing ha  | ve you done               | e at this colle | ege?   |                |  |  |  |
| 1 = None, 2 = Between 1 and 4, 3  | = Between 5 and                            | 10, 4 = Between 11 and    | d 20, 5 = Mo              | re than 20      |        |                |  |  |  |
| b . Number of books read on your own (not assigned) for personal enjoyment or academic enrichment (STUEFF)                            | READOWN                                    | 2.09                      | 2.10                      |                 | 2.10   |                |  |  |  |
| 10. About how many hours d  | lo you spend in a                          | typical 7-day week doin   | g each of th              | e following?    |        |                |  |  |  |
| 0 = None, 1 = 1-5 hours, 2 = 6-10 h   | nours, 3 = 11-20 I                         | hours, 4 = 21-30 hours,   | 5 = More tha              | an 30 hours     |        |                |  |  |  |
| a . Preparing for class (studying, reading, writing, rehearsing, doing homework, or other activites related to your program) (STUEFF) | ACADPR01                                   | 1.87                      | 1.99                      |                 | 2.00   |                |  |  |  |
| 13.1.   | Howoften you use                           | e the following services? | ,                         | -               |        |                |  |  |  |
| 1 = Ra  | 1 = Rarely/Never, 2 = Sometimes, 3 = Often |                           |                           |                 |        |                |  |  |  |
| d . Frequency: Peer or other tutoring   | USETUTOR                                   | 1.63                      | 1.51                      |                 | 1.48   | 0.22*          |  |  |  |
| e . Frequency: Skill labs (writing, math, etc.)   | USELAB                                     | 1.62                      | 1.64                      |                 | 1.73   |                |  |  |  |
| h . Frequency: Computer lab   | USECOMLB                                   | 2.22                      | 2.09                      |                 | 2.09   |                |  |  |  |

# 2011 Student Effort (STUEFF) Frequency Distributions - Housatonic Community College

| Item  |                            | Your C | Your College |       | ecticut<br>ortium | 2011 (  | Cohort  |
|---|----------------------------|--------|--------------|-------|-------------------|---------|---------|
|   |                            | Count  | Percent      | Count | Percent           | Count   | Percent |
| 4c . Prepared two or more drafts of a paper or  | Never                      | 71     | 12.1         | 1,175 | 19.3              | 88,023  | 20.0    |
| assignment before turning it in (STUEFF)  | Sometimes                  | 171    | 29.2         | 1,714 | 28.1              | 130,360 | 29.7    |
|   | Often                      | 193    | 32.9         | 1,889 | 31.0              | 132,202 | 30.1    |
|   | Very often                 | 151    | 25.8         | 1,317 | 21.6              | 88,543  | 20.2    |
|   | Total                      | 586    | 100.0        | 6,095 | 100.0             | 439,128 | 100.0   |
| 4d . Worked on a paper or project that required   | Never                      | 41     | 6.9          | 509   | 8.3               | 44,202  | 10.1    |
| integrating ideas or information from various sources (STUEFF)  | Sometimes                  | 161    | 27.4         | 1,555 | 25.5              | 121,784 | 27.7    |
|   | Often                      | 227    | 38.6         | 2,396 | 39.2              | 164,696 | 37.5    |
|   | Very often                 | 159    | 27.0         | 1,646 | 27.0              | 108,747 | 24.7    |
|   | Total                      | 588    | 100.0        | 6,106 | 100.0             | 439,429 | 100.0   |
| 4e . Came to class without completing readings or   | Never                      | 201    | 34.2         | 2,114 | 34.7              | 147,988 | 33.8    |
| assignments (STUEFF)  | Sometimes                  | 299    | 51.0         | 3,303 | 54.2              | 235,342 | 53.7    |
|   | Often                      | 73     | 12.5         | 494   | 8.1               | 40,226  | 9.2     |
|   | Very often                 | 13     | 2.3          | 187   | 3.1               | 14,807  | 3.4     |
|   | Total                      | 586    | 100.0        | 6,098 | 100.0             | 438,363 | 100.0   |
| 6b . Number of books read on your own (not assigned)<br>for personal enjoyment or academic enrichment | None                       | 144    | 25.1         | 1,697 | 28.0              | 124,896 | 28.6    |
| (STUEFF)  | Between 1 and 4            | 298    | 52.0         | 2,898 | 47.8              | 207,004 | 47.4    |
|   | Between 5 and 10           | 83     | 14.5         | 880   | 14.5              | 61,342  | 14.0    |
|   | Between 11 and 20          | 32     | 5.5          | 318   | 5.3               | 22,717  | 5.2     |
|   | More than 20               | 16     | 2.8          | 268   | 4.4               | 20,774  | 4.8     |
|   | Total                      | 574    | 100.0        | 6,061 | 100.0             | 436,733 | 100.0   |
| 10a . Preparing for class (studying, reading, writing,  | None                       | 10     | 1.7          | 79    | 1.3               | 6,796   | 1.6     |
| rehearsing, doing homework, or other activites related to your program) (STUEFF)                      | 1-5 hours                  | 269    | 46.7         | 2,353 | 38.9              | 173,308 | 39.8    |
|   | 6-10 hours                 | 151    | 26.3         | 1,919 | 31.7              | 130,493 | 29.9    |
|   | 11-20 hours                | 94     | 16.3         | 1,141 | 18.8              | 80,034  | 18.4    |
|   | 21-30 hours                | 34     | 5.9          | 360   | 5.9               | 29,232  | 6.7     |
|   | More than 30 hours         | 18     | 3.1          | 203   | 3.4               | 15,954  | 3.7     |
|   | Total                      | 576    | 100.0        | 6,055 | 100.0             | 435,816 | 100.0   |
| 13.1d . Frequency: Peer or other tutoring (STUEFF)  | Do not know/Not applicable | 109    | 19.6         | 1,458 | 24.9              | 110,162 | 26.1    |
|   | Rarely/Never               | 233    | 42.0         | 2,679 | 45.8              | 196,028 | 46.4    |
|   | Sometimes                  | 148    | 26.6         | 1,175 | 20.1              | 81,789  | 19.4    |
|   | Often                      | 66     | 11.9         | 536   | 9.2               | 34,133  | 8.1     |
|   | Total                      | 556    | 100.0        | 5,848 | 100.0             | 422,112 | 100.0   |
| 13.1e . Frequency: Skill labs (writing, math, etc.)   | Do not know/Not applicable | 128    | 23.4         | 1,446 | 24.9              | 94,356  | 22.4    |
| (STUEFF)  | Rarely/Never               | 222    | 40.6         | 2,338 | 40.2              | 156,859 | 37.3    |
|   | Sometimes                  | 132    | 24.2         | 1,252 | 21.5              | 102,773 | 24.4    |
|   | Often                      | 64     | 11.8         | 781   | 13.4              | 67,080  | 15.9    |
|   | Total                      | 546    | 100.0        | 5,816 | 100.0             | 421,068 | 100.0   |
| 13.1h . Frequency: Computer lab (STUEFF)  | Do not know/Not applicable | 59     | 10.7         | 716   | 12.2              | 54,477  | 12.9    |
| Γ   | Rarely/Never               | 104    | 18.9         | 1,443 | 24.7              | 103,665 | 24.6    |
|   | Sometimes                  | 174    | 31.6         | 1,763 | 30.1              | 127,730 | 30.3    |
|   | Often                      | 214    | 38.7         | 1,928 | 32.9              | 136,314 | 32.3    |
|   | Total                      | 552    | 100.0        | 5,850 | 100.0             | 422,185 | 100.0   |

Community College Survey of Student Engagement 2011 Academic Challenge (ACCHALL) Bar Chart - Housatonic Community College [Weighted]



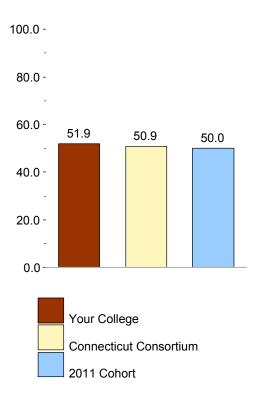
### 2011 Academic Challenge (ACCHALL) Means Report - Housatonic Community College

|  |                    | Your College              | Connecticut<br>Consortium |                 | 2011 C          | ohort          |
|--|--------------------|---------------------------|---------------------------|-----------------|-----------------|----------------|
| Item   | Variable           | Mean                      | Mean                      | Effect<br>Size  | Mean            | Effect<br>Size |
| 4. In your experiences at this college during  | g the current scho | ool year, about how ofter | n have you o              | lone each o     | f the followin  | g?             |
| 1 = Never,   | 2 = Sometimes, 3   | = Often, 4 = Very often   |                           | -               |                 |                |
| p . Worked harder than you thought you could to meet an instructor's standards or expectations (ACCHALL)   | WORKHARD           | 2.72                      | 2.62                      |                 | 2.59            |                |
| 5. During the current school year, how muc   | h has your course  | ework at this college emp | phasized the              | following m     | ental activitie | es?            |
| 1 = Very little  | e, 2 = Some, 3 = 0 | Quite a bit, 4 = Very muc | h                         |                 |                 |                |
| b . Analyzing the basic elements of an idea, experience, or theory (ACCHALL)   | ANALYZE            | 2.97                      | 2.94                      |                 | 2.89            |                |
| c . Synthesizing and organizing ideas, information, or experiences in new ways (ACCHALL)   | SYNTHESZ           | 2.84                      | 2.81                      |                 | 2.76            |                |
| d . Making judgments about the value or soundness of information, arguments, or methods (ACCHALL)  | EVALUATE           | 2.62                      | 2.61                      |                 | 2.59            |                |
| e . Applying theories or concepts to practical problems or in new situations (ACCHALL)   | APPLYING           | 2.74                      | 2.71                      |                 | 2.69            |                |
| f . Using information you have read or heard to perform a new skill (ACCHALL)  | PERFORM            | 2.87                      | 2.79                      |                 | 2.80            |                |
| 6. During the current school yea   | r, about how muc   | h reading and writing ha  | ve you done               | e at this colle | ege?            |                |
| 1 = None, 2 = Between 1 and 4, 3   | = Between 5 and    | 10, 4 = Between 11 and    | d 20, 5 = Mo              | re than 20      |                 |                |
| a . Number of assigned textbooks, manuals, books, or book-length packs of course readings (ACCHALL)  | READASGN           | 3.02                      | 2.91                      |                 | 2.90            |                |
| c . Number of written papers or reports of any length (ACCHALL)  | WRITEANY           | 3.08                      | 2.97                      |                 | 2.89            |                |
|  | 7. Mark th         | e box that                |                           |                 |                 |                |
| 1 = Extre  | melyeasy 7 =       | Extremely challenging     |                           |                 |                 |                |
| 7. Mark the box that best represents the extent to which your examinations during the current school year have challenged you to do your best work at this college (ACCHALL) | EXAMS              | 4.92                      | 4.99                      |                 | 4.99            |                |
| 9. How much  | does this college  | emphasize each of the f   | ollowing?                 |                 |                 |                |
| 1 = Very little  | e, 2 = Some, 3 = 0 | Quite a bit, 4 = Very muc | :h                        |                 |                 |                |
| a . Encouraging you to spend significant amounts of time studying (ACCHALL)  | ENVSCHOL           | 3.05                      | 3.02                      |                 | 3.01            |                |

# 2011 Academic Challenge (ACCHALL) Frequency Distributions - Housatonic Community College

| Item   |                       | Your C     | ollege        | Conne<br>Conso |               | 2011 0             | Cohort        |
|--|-----------------------|------------|---------------|----------------|---------------|--------------------|---------------|
|  |                       | Count      | Percent       | Count          | Percent       | Count              | Percent       |
| 4p . Worked harder than you thought you could to   | Never                 | 41         | 7.0           | 579            | 9.5           | 43,722             | 10.0          |
| meet an instructor's standards or expectations (ACCHALL)   | Sometimes             | 204        | 34.9          | 2,188          | 36.0          | 166,007            | 37.8          |
|  | Often                 | 220        | 37.6          | 2,253          | 37.0          | 156,521            | 35.7          |
|  | Very often            | 120        | 20.5          | 1,063          | 17.5          | 72,569             | 16.5          |
|  | Total                 | 586        | 100.0         | 6,082          | 100.0         | 438,818            | 100.0         |
| 5b . Analyzing the basic elements of an idea, experience, or theory (ACCHALL)                        | Very little           | 21         | 3.6           | 206            | 3.4           | 20,134             | 4.6           |
|  | Some                  | 141        | 24.2          | 1,556          | 25.5          | 118,144            | 26.9          |
|  | Quite a bit           | 257        | 44.1          | 2,750          | 45.1          | 191,194            | 43.5          |
|  | Very much<br>Total    | 164<br>584 | 28.1<br>100.0 | 1,589<br>6,102 | 26.0<br>100.0 | 110,204<br>439,675 | 25.1<br>100.0 |
| 5c . Synthesizing and organizing ideas, information, or  | Very little           | 33         | 5.6           | 354            | 5.8           | 30,208             | 6.9           |
| experiences in new ways (ACCHALL)  | Some                  | 176        | 30.1          | 1,866          | 30.7          | 140,593            | 32.1          |
|  | Quite a bit           | 232        | 39.5          | 2,464          | 40.5          | 171,161            | 39.1          |
|  | Very much             | 145        | 24.8          | 1,404          | 23.1          | 95,831             | 21.9          |
|  | Total                 | 586        | 100.0         | 6,087          | 100.0         | 437,794            | 100.0         |
| 5d . Making judgments about the value or soundness   | Very little           | 60         | 10.3          | 712            | 11.7          | 52,254             | 11.9          |
| of information, arguments, or methods (ACCHALL)  | Some                  | 216        | 37.1          | 2,072          | 34.1          | 154,246            | 35.2          |
|  | Quite a bit           | 191        | 32.8          | 2,201          | 36.2          | 151,960            | 34.7          |
|  | Very much             | 116        | 19.9          | 1,095          | 18.0          | 79,694             | 18.2          |
|  | Total                 | 584        | 100.0         | 6,080          | 100.0         | 438,154            | 100.0         |
| 5e . Applying theories or concepts to practical  | Very little           | 47         | 8.0           | 537            | 8.8           | 41,282             | 9.4           |
| problems or in new situations (ACCHALL)  | Some                  | 197        | 33.5          | 1,977          | 32.3          | 145,324            | 33.1          |
|  | Quite a bit           | 205        | 34.9          | 2,288          | 37.4          | 159,573            | 36.3          |
|  | Very much             | 138        | 23.5          | 1,310          | 21.4          | 92,849             | 21.1          |
|  | Total                 | 587        | 100.0         | 6,112          | 100.0         | 439,029            | 100.0         |
| 5f . Using information you have read or heard to<br>perform a new skill (ACCHALL)                    | Very little           | 42         | 7.1           | 499            | 8.1           | 36,495             | 8.3           |
|  | Some                  | 164        | 27.9          | 1,849          | 30.1          | 128,499            | 29.2          |
|  | Quite a bit           | 212        | 35.9          | 2,209          | 36.0          | 160,706            | 36.5          |
|  | Very much<br>Total    | 172<br>590 | 29.2<br>100.0 | 1,578          | 25.7<br>100.0 | 114,905            | 26.1<br>100.0 |
| 6a . Number of assigned textbooks, manuals, books,   | None                  | 590        | 1.2           | 6,136<br>143   | 2.4           | 440,606<br>11,986  | 2.7           |
| or book-length packs of course readings (ACCHALL)  | Between 1 and 4       | 219        | 38.4          | 2,465          | 40.7          | 178,374            | 40.8          |
|  | Between 5 and 10      | 174        | 30.4          | 1,884          | 31.1          | 135,365            | 31.0          |
|  | Between 11 and 20     | 96         | 16.9          | 909            | 15.0          | 62,871             | 14.4          |
|  | More than 20          | 73         | 12.9          | 656            | 10.8          | 48,105             | 11.0          |
|  | Total                 | 569        | 100.0         | 6,057          | 100.0         | 436,701            | 100.0         |
| 6c . Number of written papers or reports of any length   | None                  | 28         | 4.9           | 457            | 7.6           | 40,557             | 9.3           |
| (ACCHALL)  | Between 1 and 4       | 155        | 26.8          | 1,804          | 29.8          | 135,006            | 30.9          |
|  | Between 5 and 10      | 208        | 36.0          | 1,906          | 31.5          | 137,762            | 31.6          |
|  | Between 11 and 20     | 117        | 20.3          | 1,227          | 20.3          | 79,254             | 18.2          |
|  | More than 20          | 69         | 12.0          | 652            | 10.8          | 43,750             | 10.0          |
|  | Total                 | 577        | 100.0         | 6,047          | 100.0         | 436,329            | 100.0         |
| 7. Mark the box that best represents the extent to which your examinations during the current school | Extremely easy        | 5          | 1.0           | 40             | 0.7           | 3,881              | 0.9           |
| year have challenged you to do your best work at this  | (2)                   | 14         | 2.5           | 109            | 1.9           | 8,149              | 1.9           |
| college (ACCHALL)  | (3)                   | 29         | 5.2           | 353            | 6.2           | 24,346             | 5.8           |
|  | (4)                   | 144        | 26.0          | 1,285          | 22.4          | 98,525             | 23.5          |
|  | (5)                   | 189        | 34.2          | 2,061          | 35.9          | 143,173            | 34.2          |
|  | (6)                   | 122        | 22.1          | 1,372          | 23.9          | 97,450             | 23.3          |
|  | Extremely challenging | 50         | 9.1           | 519            | 9.0           | 43,510             | 10.4          |
| 9a . Encouraging you to spend significant amounts of   | Total<br>Very little  | 553<br>27  | 100.0<br>4.8  | 5,739<br>230   | 100.0<br>3.8  | 419,035<br>18,188  | 100.0<br>4.2  |
| time studying (ACCHALL)  | Some                  | 123        | 4.8<br>21.4   | 1,302          | 21.5          | 96,350             | 4.2<br>22.1   |
|  | Quite a bit           | 219        | 37.9          | 2,629          | 43.5          | 186,349            | 42.7          |
|  | Very much             | 219        | 37.9          | 1,887          | 43.5<br>31.2  | 135,630            | 42.7          |
|  |                       |            |               |                |               |                    |               |

Community College Survey of Student Engagement 2011 Student-Faculty Interaction (STUFAC) Bar Chart - Housatonic Community College [Weighted]



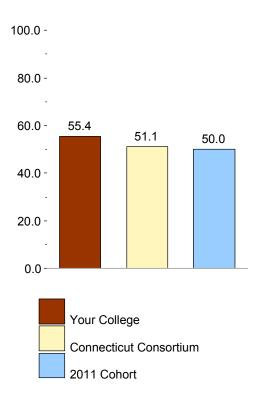
### 2011 Student-Faculty Interaction (STUFAC) Means Report - Housatonic Community College

|   |                  | Your College              | Conne<br>Conse |  | 2011 0              | ohort |      |                |
|---|------------------|---------------------------|----------------|--|---------------------|-------|------|----------------|
| Item  | Variable         | Mean                      | Mean Size      |  | Effect<br>Mean Size |       | Mean | Effect<br>Size |
| 4. In your experiences at this college during the current school year, about how often have you done each of the following? |                  |                           |                |  |                     |       |      |                |
| 1 = Never,  | 2 = Sometimes, 3 | s = Often, 4 = Very often |                |  |                     |       |      |                |
| k . Used email to communicate with an instructor (STUFAC)   | EMAIL            | 2.77                      | 2.83           |  | 2.76                |       |      |                |
| I . Discussed grades or assignments with an instructor (STUFAC)   | FACGRADE         | 2.59                      | 2.58           |  | 2.56                |       |      |                |
| m . Talked about career plans with an instructor or advisor (STUFAC)  | FACPLANS         | 2.06                      | 2.02           |  | 2.05                |       |      |                |
| n . Discussed ideas from your readings or classes with instructors outside of class (STUFAC)                                | FACIDEAS         | 1.87                      | 1.76           |  | 1.75                |       |      |                |
| o . Received prompt feedback (written or oral) from instructors on your performance (STUFAC)                                | FACFEED          | 2.72                      | 2.74           |  | 2.68                |       |      |                |
| q . Worked with instructors on activities other than coursework (STUFAC)  | FACOTH           | 1.46                      | 1.38           |  | 1.42                |       |      |                |

# 2011 Student-Faculty Interaction (STUFAC) Frequency Distributions - Housatonic Community College

| Item  |            | Your C | Your College |       | ecticut<br>ortium | 2011 (  | Cohort  |
|---|------------|--------|--------------|-------|-------------------|---------|---------|
|   |            | Count  | Percent      | Count | Percent           | Count   | Percent |
| 4k. Used email to communicate with an instructor                      | Never      | 54     | 9.3          | 444   | 7.3               | 43,250  | 9.9     |
| (STUFAC)  | Sometimes  | 188    | 32.3         | 1,926 | 31.5              | 139,202 | 31.7    |
|   | Often      | 174    | 29.9         | 1,959 | 32.1              | 136,576 | 31.1    |
|   | Very often | 166    | 28.4         | 1,782 | 29.2              | 119,823 | 27.3    |
|   | Total      | 582    | 100.0        | 6,111 | 100.0             | 438,851 | 100.0   |
| 4I . Discussed grades or assignments with an                          | Never      | 54     | 9.2          | 519   | 8.5               | 39,310  | 9.0     |
| instructor (STUFAC)   | Sometimes  | 238    | 40.4         | 2,564 | 42.1              | 187,445 | 42.7    |
|   | Often      | 193    | 32.8         | 1,978 | 32.5              | 137,797 | 31.4    |
|   | Very often | 104    | 17.6         | 1,027 | 16.9              | 74,630  | 17.0    |
|   | Total      | 589    | 100.0        | 6,088 | 100.0             | 439,182 | 100.0   |
| 4m . Talked about career plans with an instructor or advisor (STUFAC) | Never      | 189    | 32.2         | 1,932 | 31.8              | 127,815 | 29.1    |
|   | Sometimes  | 235    | 40.1         | 2,555 | 42.0              | 195,011 | 44.5    |
|   | Often      | 101    | 17.2         | 1,113 | 18.3              | 79,952  | 18.2    |
|   | Very often | 62     | 10.6         | 478   | 7.9               | 35,758  | 8.2     |
|   | Total      | 587    | 100.0        | 6,077 | 100.0             | 438,536 | 100.0   |
| 4n . Discussed ideas from your readings or classes                    | Never      | 252    | 42.9         | 2,788 | 45.8              | 201,362 | 46.0    |
| with instructors outside of class (STUFAC)                            | Sometimes  | 208    | 35.4         | 2,252 | 37.0              | 163,952 | 37.5    |
|   | Often      | 78     | 13.3         | 749   | 12.3              | 51,964  | 11.9    |
|   | Very often | 50     | 8.4          | 295   | 4.8               | 20,328  | 4.6     |
|   | Total      | 588    | 100.0        | 6,085 | 100.0             | 437,606 | 100.0   |
| 4o . Received prompt feedback (written or oral) from                  | Never      | 49     | 8.4          | 401   | 6.6               | 34,173  | 7.8     |
| instructors on your performance (STUFAC)                              | Sometimes  | 195    | 33.4         | 2,022 | 33.1              | 152,547 | 34.8    |
|   | Often      | 212    | 36.2         | 2,475 | 40.5              | 171,014 | 39.0    |
|   | Very often | 129    | 22.1         | 1,207 | 19.8              | 80,733  | 18.4    |
|   | Total      | 585    | 100.0        | 6,105 | 100.0             | 438,467 | 100.0   |
| 4q. Worked with instructors on activities other than                  | Never      | 405    | 70.1         | 4,388 | 72.6              | 304,937 | 70.1    |
| coursework (STUFAC)   | Sometimes  | 103    | 17.9         | 1,130 | 18.7              | 89,939  | 20.7    |
|   | Often      | 47     | 8.1          | 386   | 6.4               | 29,399  | 6.8     |
|   | Very often | 22     | 3.9          | 138   | 2.3               | 10,946  | 2.5     |
|   | Total      | 577    | 100.0        | 6,042 | 100.0             | 435,221 | 100.0   |

Community College Survey of Student Engagement 2011 Support for Learners (SUPPORT) Bar Chart - Housatonic Community College [Weighted]



# 2011 Support for Learners (SUPPORT) Means Report - Housatonic Community College

|  |                    | Your College              | Connecticut<br>Consortium |                |      |                | 2011 Cohort |  |
|--|--------------------|---------------------------|---------------------------|----------------|------|----------------|-------------|--|
| ltem   | Variable           | Mean                      | Mean                      | Effect<br>Size | Mean | Effect<br>Size |             |  |
| 9. How much does this college emphasize each of the following?   |                    |                           |                           |                |      |                |             |  |
| 1 = Very little  | e, 2 = Some, 3 = ( | Quite a bit, 4 = Very muc | h                         |                |      |                |             |  |
| b . Providing the support you need to help you succeed at this college (SUPPORT)   | ENVSUPRT           | 3.12                      | 3.05                      |                | 2.99 |                |             |  |
| c . Encouraging contact among students from different<br>economic, social, and racial or ethnic backgrounds<br>(SUPPORT) | ENVDIVRS           | 2.80                      | 2.59                      | 0.21*          | 2.53 | 0.27*          |             |  |
| d . Helping you cope with your non-academic responsibilities (work, family, etc.) (SUPPORT)                              | ENVNACAD           | 2.09                      | 1.93                      |                | 1.95 |                |             |  |
| e . Providing the support you need to thrive socially (SUPPORT)  | ENVSOCAL           | 2.32                      | 2.13                      |                | 2.17 |                |             |  |
| f. Providing the financial support you need to afford your education (SUPPORT)   | FINSUPP            | 2.79                      | 2.64                      |                | 2.53 | 0.23*          |             |  |
| 13.1.  | Howoften you us    | e the following services? |                           |                |      |                |             |  |
| 1 = Rarely/Never, 2 = Sometimes, 3 = Often   |                    |                           |                           |                |      |                |             |  |
| a . Frequency: Academic advising/planning  | USEACAD            | 1.78                      | 1.73                      |                | 1.78 |                |             |  |
| b . Frequency: Career counseling   | USECACOU           | 1.44                      | 1.40                      |                | 1.43 |                |             |  |

# 2011 Support for Learners (SUPPORT) Frequency Distributions - Housatonic Community College

| Item  |                            | Your C | ollege  | Conne<br>Conse | ecticut<br>ortium | 2011 (  | Cohort  |
|---|----------------------------|--------|---------|----------------|-------------------|---------|---------|
|   |                            | Count  | Percent | Count          | Percent           | Count   | Percent |
| 9b . Providing the support you need to help you   | Very little                | 20     | 3.5     | 272            | 4.5               | 21,846  | 5.0     |
| succeed at this college (SUPPORT)   | Some                       | 122    | 21.2    | 1,249          | 20.6              | 98,033  | 22.5    |
|   | Quite a bit                | 201    | 34.9    | 2,462          | 40.7              | 180,242 | 41.4    |
|   | Very much                  | 232    | 40.4    | 2,066          | 34.2              | 135,653 | 31.1    |
|   | Total                      | 575    | 100.0   | 6,048          | 100.0             | 435,774 | 100.0   |
| 9c. Encouraging contact among students from   | Very little                | 77     | 13.3    | 1,010          | 16.8              | 77,476  | 17.9    |
| different economic, social, and racial or ethnic<br>backgrounds (SUPPORT)                       | Some                       | 140    | 24.4    | 1,793          | 29.9              | 138,602 | 31.9    |
|   | Quite a bit                | 178    | 30.9    | 1,850          | 30.8              | 128,101 | 29.5    |
|   | Very much                  | 181    | 31.4    | 1,352          | 22.5              | 89,848  | 20.7    |
|   | Total                      | 576    | 100.0   | 6,004          | 100.0             | 434,026 | 100.0   |
| 9d . Helping you cope with your non-academic<br>responsibilities (work, family, etc.) (SUPPORT) | Very little                | 219    | 38.3    | 2,545          | 42.4              | 173,653 | 40.0    |
| responsibilities (work, family, etc.) (SOPPORT)   | Some                       | 162    | 28.4    | 1,911          | 31.8              | 146,463 | 33.8    |
|   | Quite a bit                | 113    | 19.8    | 978            | 16.3              | 74,252  | 17.1    |
|   | Very much                  | 78     | 13.6    | 569            | 9.5               | 39,588  | 9.1     |
|   | Total                      | 572    | 100.0   | 6,003          | 100.0             | 433,957 | 100.0   |
| 9e . Providing the support you need to thrive socially (SUPPORT)                                | Very little                | 149    | 25.9    | 1,819          | 30.5              | 117,665 | 27.3    |
| (SUFFORT)   | Some                       | 190    | 33.1    | 2,207          | 37.0              | 169,278 | 39.2    |
|   | Quite a bit                | 141    | 24.5    | 1,295          | 21.7              | 98,845  | 22.9    |
|   | Very much                  | 95     | 16.5    | 649            | 10.9              | 46,007  | 10.7    |
|   | Total                      | 575    | 100.0   | 5,969          | 100.0             | 431,795 | 100.0   |
| 9f . Providing the financial support you need to afford<br>your education (SUPPORT)             | Very little                | 124    | 21.7    | 1,418          | 23.7              | 99,987  | 23.1    |
|   | Some                       | 99     | 17.3    | 1,259          | 21.1              | 111,369 | 25.7    |
|   | Quite a bit                | 122    | 21.4    | 1,354          | 22.6              | 111,251 | 25.7    |
|   | Very much                  | 226    | 39.6    | 1,947          | 32.6              | 110,088 | 25.4    |
|   | Total                      | 572    | 100.0   | 5,978          | 100.0             | 432,695 | 100.0   |
| 13.1a . Frequency: Academic advising/planning<br>(SUPPORT)                                      | Do not know/Not applicable | 38     | 6.7     | 519            | 8.7               | 35,313  | 8.3     |
| (SUFFORT)   | Rarely/Never               | 203    | 36.0    | 2,198          | 37.0              | 145,137 | 33.9    |
|   | Sometimes                  | 238    | 42.2    | 2,477          | 41.7              | 188,516 | 44.0    |
|   | Often                      | 85     | 15.1    | 749            | 12.6              | 58,996  | 13.8    |
|   | Total                      | 564    | 100.0   | 5,942          | 100.0             | 427,963 | 100.0   |
| 13.1b . Frequency: Career counseling (SUPPORT)  | Do not know/Not applicable | 120    | 21.5    | 1,328          | 22.4              | 87,843  | 20.6    |
|   | Rarely/Never               | 275    | 49.0    | 3,104          | 52.4              | 216,559 | 50.8    |
|   | Sometimes                  | 139    | 24.7    | 1,166          | 19.7              | 97,158  | 22.8    |
|   | Often                      | 27     | 4.8     | 328            | 5.5               | 24,450  | 5.7     |
|   | Total                      | 561    | 100.0   | 5,925          | 100.0             | 426,009 | 100.0   |

### Colleges in the System or Consortium

| Institution                                | State |
|--|-------|
| Asnuntuck Community College                | СТ    |
| Capital Community College                  | СТ    |
| Gateway Community College                  | СТ    |
| Housatonic Community College               | СТ    |
| Manchester Community College               | СТ    |
| Middlesex Community College                | СТ    |
| Naugatuck Valley Community College         | СТ    |
| Northwestern Connecticut Community College | СТ    |
| Norwalk Community College                  | СТ    |
| Quinebaug Valley Community College         | СТ    |
| Three Rivers Community College             | СТ    |
| Tunxis Community College                   | СТ    |